

DuraVision™ Convex Mirror Product Sheet:



Economy Flush Fit Wall Mirror

The Economy Flush Fit Wall Mirror is a cost effective way to achieve a wide area view of an entire room. This compact design can be screwed flat against the wall, making this a more suitable option when there is little room for brackets to extend. The specially designed curve gives maximum reflection without distortion.

Features

- 2mm acrylic mirror face
- Pure reflective coating
- Cost Effective
- Lightweight
- Easy to install
- Dome Capped Screws Included


Suitable Uses

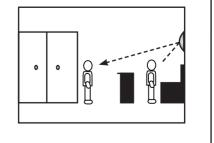
- Retail and store security
- Low ceiling areas
- Compact wall space areas
- Office security
- Reception areas
- Visitor detection
- Other indoor observation uses

Specifications


Code	Size	View Distance	Mirror Face	Mirror Back	Mounting Hardware
18365F	365x275mm	Up to 6m	2mm Acrylic	None	Dome Capped Screws
18367F	525x335mm	Up to 10m	2mm Acrylic	None	Dome Capped Screws

Positioning





Situation Images:









DuraVision[™] Mirror Systems

Find our more about the great range of DuraVision Mirror Systems at our website...



www.duravision.net